**STEP BY STEP GUIDE** 

# Nominate, change or withdraw from a professional peer relationship

#### Notes:

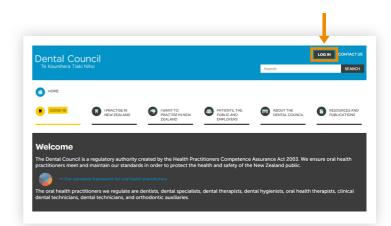
Use this guide if you are a **practitioner** who would like to:



- change your professional peer
- withdraw from a professional peer relationship.

## Step 01: Log in from website

From the Dental Council website (any page). Click the 'LOG IN' tab on the banner (top right of the page).




# Step 02: Log in screen

- 1 Log in to the practitioner portal using your email address and password.
- If you have forgotten your password, click
   'Forgotten your password?' and follow steps 3 and 4 of Setting (or resetting) the password for your practitioner portal.

2	Practiti	ioner po	ortal	
	i			
Log From		ess our online servic	es.	
Email				
Passw	ord			
Log	Forgotten	your password?	Want to apply for registration?	
		1		

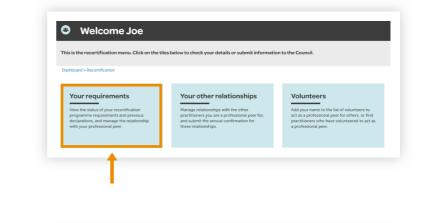
# Step 03: Dashboard tiles

Click the 'Recertification' tile from the dashboard.



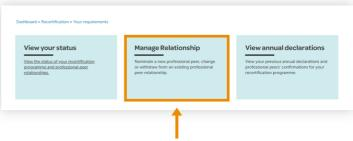
## Step 04: Recertification tiles

Click the 'Your requirements' tile.



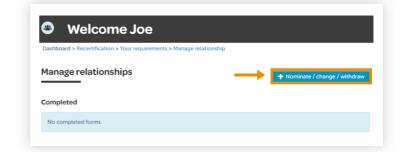
## Step 05: Your requirements tiles

Click the 'Manage Relationship' tile.



# Step 06: Manage relationships

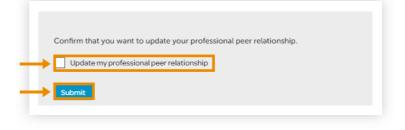
Click on the '+Nominate/Change/Withdraw' button on the top right of the 'Manage relationships' page.



Step 07: Complete the form	Manage relationship
<ol> <li>If you don't have an active professional peer relationship you will see the nominate form. Click 'Nominate'</li> </ol>	You do not have an active professional peer relationship recorded with the Dental Council.  Nominate Next
<ul> <li>If you already have an active professional peer relationship you will have the option to either:</li> <li>change professional peers, or</li> <li>withdraw from your current professional peer relationship, without nominating a new professional peer.</li> </ul>	Manage relationship          Active professional peer relationship         Person ID
2	Relationship start date         23/09/2020         Relationship end date*         07/09/2020         Do you wish to change professional peers or withdraw from this relationship:            Change          Withdraw

# Step 08: Submit form





#### Notes:

Once you have completed and submitted a **nominate**, **change** or **withdraw** form, it will appear on your 'Completed' list (with a PDF file you can download) and remain there for your future reference.

Practitioner:	Date:	Form type:	Pdf:
Joe Bloggs	5 Aug 2020	Withdraw	Ľ